Product data sheet

A.24 PLAF CURVA 90 R561 SHRP FL3000K BCOP AQ61318

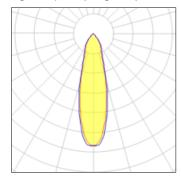
ARTEMIDE





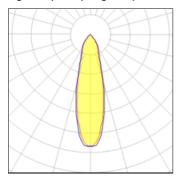
A.24 PLAF CURVA 90 R561 SHRP FL3000K BCOP

Light output 1 (integrated)



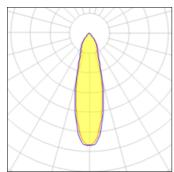
Lamp type	LED	CCT	3000 K
Nominal lamp power	3 W	CRI	90
Total flux	204 lm	LOR	100%
Luminous efficacy	68 lm/W	Total power	3 W

Light output 2 (integrated)



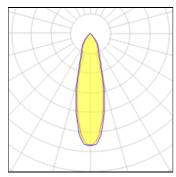
Lamp type	LED	CCT	3000 K
Nominal lamp power	3 W	CRI	90
Total flux	204 lm	LOR	100%
Luminous efficacy	68 lm/W	Total power	3 W

Light output 3 (integrated)



LED	CCT	3000 K
3 W	CRI	90
204 lm	LOR	100%
68 lm/W	Total power	3 W
	3 W 204 lm	3 W CRI 204 lm LOR

Light output 4 (integrated)



Lamp type	LED	CCT	3000 K
Nominal lamp power	3 W	CRI	90
Total flux	204 lm	LOR	100%
Luminous efficacy	68 lm/W	Total p	ower 3 W

Mounting mode

Ceiling mounted

Shape and measurements

Length: 31.99 in Width: 31.99 in Height: 2.13 in

Adjustability

Fixed

Electric

System power: 12 W

Protection

IP: 20