# Product data sheet

COMPASS

03.3512/CDM-TC//70W/35W/20W/45°

FLOS

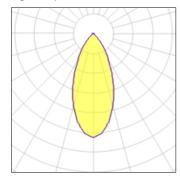




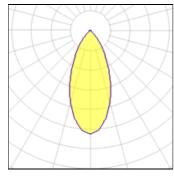


Luminaire for halogen and high-pressure discharge lamps. Recessed body in black-painted metal. Die-cast aluminium alloy, powder-coated closing ring. Die-cast aluminium lamp support with heat dissipating element. Black thermoplastic anti-glare ring, 4 mm tempered glass cover. Stainless steel fixing brackets

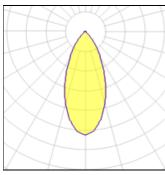
#### Light output 1



1 x Metal halide lamp			
Nominal lamp power	20 W	Socket	G8D.5
Lamp flux	1700 lm	LOR	69%
Luminous efficacy	59 lm/W	Total flux	1180 lm
CCT	3000 K	Total power	20 W
CRI	83		



1 x Metal halide lamp			
Nominal lamp power	35 W	Socket	G8D.5
Lamp flux	3300 lm	LOR	69%
Luminous efficacy	65 lm/W	Total flux	2291 lm
CCT	3000 K	Total power	35 W
CBI	84		



1 x Metal halide lamp			
Nominal lamp power	70 W	Socket	G8D.5
Lamp flux	6600 lm	LOR	69%
Luminous efficacy	65 lm/W	Total flux	4582 lm
CCT	3000 K	Total power	70 W
CRI	83		

Mounting mode

Ceiling recessed

Electric

System power: 20-70 W

### Shape and measurements

Height: 5.55 in Diameter: 5.31 in

## Adjustability

Fixed

#### Protection

IP: 44