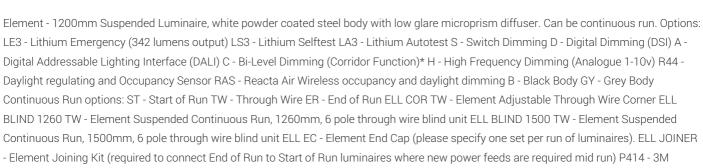
Product data sheet

ELL 12L30 LE3 ELEMENT EMERGENCY DEXTRA



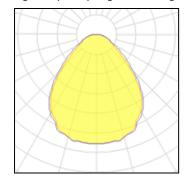






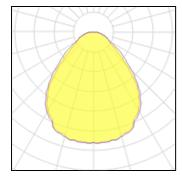
Light output 1 (integrated, emergency)

Suspension Kit



Lamp type	LED	CCT	4000 K
Nominal lamp power	3 W	CRI	80
Total flux	456 lm	LOR	100%
Luminous efficacy	152 lm/W	Total power	3 W

Light output 2 (integrated)



Lamp type		CCT	4000 K
Nominal lamp power	20.2 W	CRI	80
Total flux	2310 lm	LOR	100%
Luminous efficacy	114 lm/W	Total power	20.2 W

Mounting mode

Pendant

Electric

System power: 23.2 W

Ballast: ECG Appliance Class: I

Shape and measurements

Length: 49.61 in Width: 9.06 in Height: 1.61 in

Adjustability

Fixed

Information regarding emergency functions

Supplementary emergency lighting

Emergency sign: N/A

Protection

IP: 20

Designation labels: CE