## Product data sheet

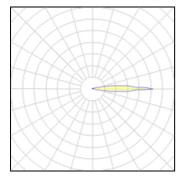
WANDLEUCHTE ARINI LIGHT+ 4000K 17.10100.1VXXX + 17.81100.1V001 HESS

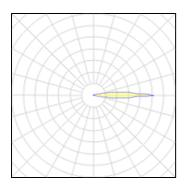


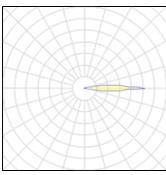


Luminaire head and shield plate made of die-cast aluminium. Luminaire cover made of PMMA. Adjustment of the luminaire head in 10° increments, horizontal max. 120° and vertical max. 130°. Adjustment of the shield plate by 360° possible. Wall bracket ARINI For versions: Light, Light + (DALI), Light + (CASAMBI), Speaker, HiFi-Speaker Made of galvaniset steel Length: 206 mm Mounting plate dimensions: H200mm x B160mm Mounting material for wall fixation on site A connector for cable cross sections of 0,5 up to 1,5mm<sup>2</sup> is enclosed for connection of luminaire head

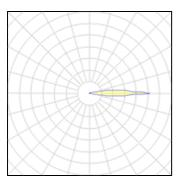
## Light output 1







<b>1 x LED</b> Nominal lamp power Lamp flux Luminous efficacy CCT CRI	54 W 4679 lm 87 lm/W 4000 K 80	LOR ULOR Total flux Total power	100% 50% 4679 lm 54 W
<b>1 x LED</b> Nominal lamp power Lamp flux Luminous efficacy CCT CRI	54 W 4551 lm 84 lm/W 4000 K 80	LOR ULOR Total flux Total power	100% 50% 4551 lm 54 W
<b>1 x LED</b> Nominal lamp power Lamp flux Luminous efficacy CCT CRI	54 W 5292 lm 98 lm/W 4000 K 80	LOR ULOR Total flux Total power	100% 50% 5292 lm 54 W



1 x LED
---------

TALLO			
Nominal lamp power	54 W	LOR	100%
Lamp flux	5132 lm	ULOR	50%
Luminous efficacy	95 lm/W	Total flux	5132 lm
CCT	4000 K	Total power	54 W
CRI	80		

1 x LE

1 x LED			
Nominal lamp power	54 W	LOR	100%
Lamp flux	5674 lm	ULOR	50%
Luminous efficacy	105 lm/W	Total flux	5674 lm
CCT	4000 K	Total power	54 W
CRI	80		

Wall mounted, Pole integrated

Shape and measurements

Length: 8.83 in Width: 6.30 in Height: 7.87 in

## Adjustability

Rotatable, Tiltable

System power: 54 W					
Protection					

Electric

IP: 66