## Product data sheet

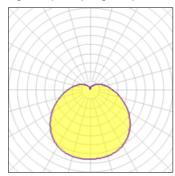
CF5017 BRACKLEY FRANKLITE





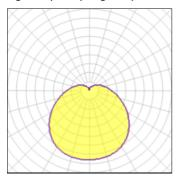
400mm Circular Flush fitting with a chrome finish frame and frosted prismatic glass.

## Light output 1 (integrated)



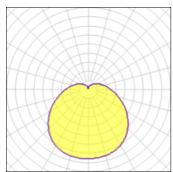
Lamp type	LED	CCT	3000 K
Nominal lamp power	11 W	CRI	80
Total flux	769 lm	LOR	100%
Luminous efficacy	70 lm/W	ULOR	20%
		Total power	11 W

## Light output 2 (integrated)



Lamp type	LED	CCT	3000 K
Nominal lamp power	11 W	CRI	80
Total flux	769 lm	LOR	100%
Luminous efficacy	70 lm/W	ULOR	20%
		Total power	11 W

## Light output 3 (integrated)



Lamp type	LED	CCT	3000 K
Nominal lamp power	11 W	CRI	80
Total flux	769 lm	LOR	100%
Luminous efficacy	70 lm/W	ULOR	20%
		Total nower	11 W

Mounting mode

Ceiling mounted

Shape and measurements

Length: 21.93 in Width: 21.93 in Height: 4.56 in

Adjustability

Fixed

Design

Material impression: Chrome

Electric

System power: 33 W

Protection

IP: 44