
Product data sheet

MINI BEAM

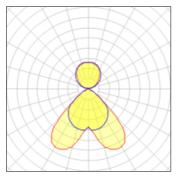
F05230/T5 FH 2X35W/FQ 2X49W

FLOS



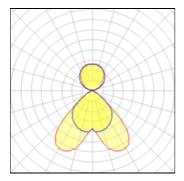
Suspension luminaire with direct/indirect lighting. Directly modular connection withoutjoint. Liquid-painted aluminium body. Chrome-plated plastic end caps. Galvanized steel structural parts.

Light output 1



2 x Fluorescent lamp tubular T2

Nominal lamp power	49 W	Socket	G5
Lamp flux	4300 lm	LOR	91%
Luminous efficacy	80 lm/W	ULOR	34%
CCT	2700 K	Total flux	7843 lm
CRI	82	Total power	98 W



2 x Fluorescent lamp tubular T2

Nominal lamp power	35 W	Socket	G5
Lamp flux	3300 lm	LOR	91%
Luminous efficacy	86 lm/W	ULOR	34%
CCT	2700 K	Total flux	6019 lm
CRI	82	Total power	70 W

Mounting mode	Electric	
Pendant	System power: 70-98 W	
Shape and measurements	Protection	
Length: 60.00 in	IP: 20	
Width: 7.87 in		

Created by luminaires.dialux.com (17 May, 2024)

Height: 1.34 in Adjustability

Fixed