
## Product data sheet

EMERGENCY - MERLIN EMERGENCY DOWNLIGHT - WHITE

AMELED/OA/3NM/ST

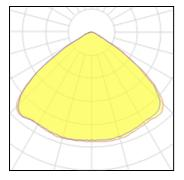
ANSELL LIGHTING





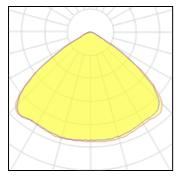
AMELED/OA/3NM/ST EMERGENCY Merlin LED Emergency Downlight - White LED 5W Non-Maintained - Open Area - Emergency Supplied c/w Remote Driver and Battery Pack • Ultra-low profile recessed self-test emergency downlight • Self-test as standard • Option of escape route or open area models • High specification optic design and performance allows increased spacing providing reduced cost • Up to 17.8 metres spacing between luminaires Operating Temp 0°C to 40°C • Suitable for both internal and external use • 3 Year Product Warranty • IP20

## Light output 1 (emergency)



1 x LED			
Nominal lamp power	5 W	LOR	100%
Lamp flux	274 lm	Total flux	274 lm
Luminous efficacy	55 lm/W	Total power	5 W
CCT	6500 K		
CRI	70		

Light output 2



1	Х	LED	

Nominal lamp power	0.1 W	LOR	100%
Lamp flux	1 lm	Total flux	1 lm
Luminous efficacy	10 lm/W	Total power	0.1 W
CCT	6500 K		
CRI	70		

Mounting mode	Electric
Ceiling mounted	System power: 5.1 W
Shape and measurements	Information regarding emergency functions
Height: 0.04 in	Supplementary emergency lighting
Diameter: 3.35 in	Emergency sign: N/A
Adjustability	Protection
Fixed	IP: 20

Designation labels: CE