# Product data sheet

SHARP RECESSED TRIM 16X 48W 927 WIDE FLOOD WHITE EXT.DRV + SCREEN 4X BLACK AF24801+AF95204

ARTEMIDE

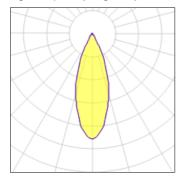






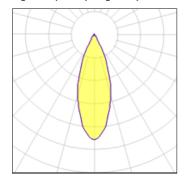
SHARP RECESSED TRIM 16X 48W 927 WIDE FLOOD WHITE EXT.DRV + SCREEN 4X BLACK

#### Light output 1 (integrated)



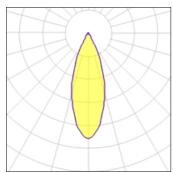
Lamp type	LED	CCT	2700 K
Nominal lamp power	2.75 W	CRI	90
Total flux	174 lm	LOR	100%
Luminous efficacy	63 lm/W	Total power	2.75 W

#### Light output 2 (integrated)



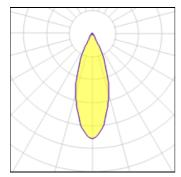
Lamp type	LED	CCT	2700 K
Nominal lamp power	2.75 W	CRI	90
Total flux	174 lm	LOR	100%
Luminous efficacy	63 lm/W	Total power	2.75 W

#### Light output 3 (integrated)



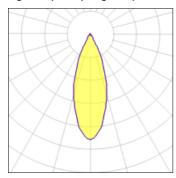
Lamp type	LED	CCT	2700 K
Nominal lamp power	2.75 W	CRI	90
Total flux	174 lm	LOR	100%
Luminous efficacy	63 lm/W	Total power	2.75 W

## Light output 4 (integrated)



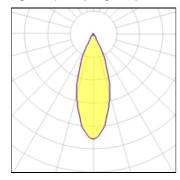
Lamp type	LED	CCT	2700 K
Nominal lamp power	2.75 W	CRI	90
Total flux	174 lm	LOR	100%
Luminous efficacy	63 lm/W	Total pow	ver 2.75 W

## Light output 5 (integrated)



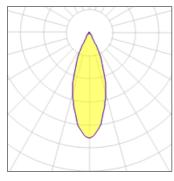
Lamp type	LED	CCT	2700 K
Nominal lamp power	2.75 W	CRI	90
Total flux	174 lm	LOR	100%
Luminous efficacy	63 lm/W	Total power	2.75 W

## Light output 6 (integrated)



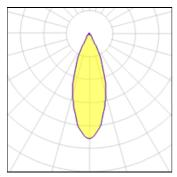
Lamp type	LED	CCT	2700 K
Nominal lamp power	2.75 W	CRI	90
Total flux	174 lm	LOR	100%
Luminous efficacy	63 lm/W	Total power	2.75 W

## Light output 7 (integrated)



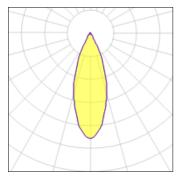
Lamp type	LED	CCT	2700 K
Nominal lamp power	2.75 W	CRI	90
Total flux	174 lm	LOR	100%
Luminous efficacy	63 lm/W	Total power	2.75 W

## Light output 8 (integrated)



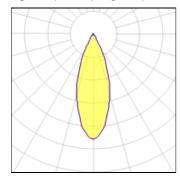
Lamp type	LED	CCT	2700 K
Nominal lamp power	2.75 W	CRI	90
Total flux	174 lm	LOR	100%
Luminous efficacy	63 lm/W	Total pov	ver 2.75 W

## Light output 9 (integrated)



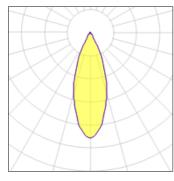
Lamp type	LED	CCT	2700 K
Nominal lamp power	2.75 W	CRI	90
Total flux	174 lm	LOR	100%
Luminous efficacy	63 lm/W	Total power	2.75 W

# Light output 10 (integrated)



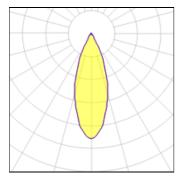
Lamp type	LED	CCT	2700 K
Nominal lamp power	2.75 W	CRI	90
Total flux	174 lm	LOR	100%
Luminous efficacy	63 lm/W	Total power	2.75 W

## Light output 11 (integrated)



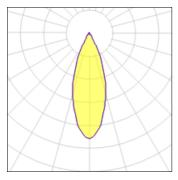
Lamp type	LED	CCT	2700 K
Nominal lamp power	2.75 W	CRI	90
Total flux	174 lm	LOR	100%
Luminous efficacy	63 lm/W	Total power	2.75 W

## Light output 12 (integrated)



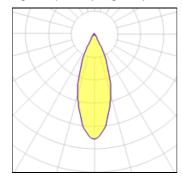
Lamp type	LED	CCT	2700 K
Nominal lamp power	2.75 W	CRI	90
Total flux	174 lm	LOR	100%
Luminous efficacy	63 lm/W	Total power	2.75 W

# Light output 13 (integrated)




Lamp type	LED	CCT	2700 K
Nominal lamp power	2.75 W	CRI	90
Total flux	174 lm	LOR	100%
Luminous efficacy	63 lm/W	Total power	2.75 W

# Light output 14 (integrated)



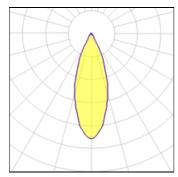
Lamp type	LED	CCT	2700 K
Nominal lamp power	2.75 W	CRI	90
Total flux	174 lm	LOR	100%
Luminous efficacy	63 lm/W	Total power	2.75 W

## Light output 15 (integrated)



Lamp type	LED	CCT	2700 K
Nominal lamp power	2.75 W	CRI	90
Total flux	174 lm	LOR	100%
Luminous efficacy	63 lm/W	Total power	2.75 W

## Light output 16 (integrated)



Lamp type	LED	CCT	2700 K
Nominal lamp power	2.75 W	CRI	90
Total flux	174 lm	LOR	100%
Luminous efficacy	63 lm/W	Total pov	wer 2.75 W

Mounting mode

Ceiling recessed

Shape and measurements

Length: 2.17 in Width: 23.94 in Height: 1.72 in

Adjustability

Fixed

Electric

System power: 44 W

Protection

IP: 20