
Product data sheet

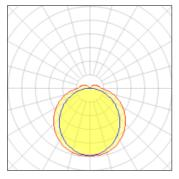
CLIP DOUBLE 2536.B.40

PSM LIGHTING



lighting system - down/up - PC 1200mm - with electronic gear

Light output 1

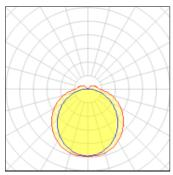


1 x Fluorescent lamp tubular T5

IP 20

28 W	Socket	G5
2600 lm	LOR	35%
17 lm/W	ULOR	3%
2899 K	Total flux	902 lm
84	Total power	54 W
	2600 lm 17 lm/W 2899 K	2600 lmLOR17 lm/WULOR2899 KTotal flux

Light output 2



1 x Fluorescent lamp tubular T5

Nominal lamp power	54 W	Socket	G5
Lamp flux	4450 lm	LOR	35%
Luminous efficacy	29 lm/W	ULOR	3%
CCT	2899 K	Total flux	1544 lm
CRI	84	Total power	54 W

Mounting mode

Pendant

Shape and measurements

Length: 55.12 in Width: 2.36 in Height: 3.62 in

Adjustability

Fixed

Electric System power: 108 W

Protection

IP: 20