# Product data sheet

BOXY R SOFT 93045 DIM8 10745 9038

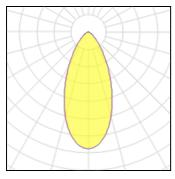
DELTA LIGHT

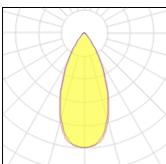


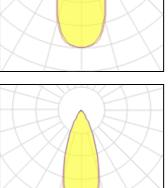


Luminaire, ceiling surface mounted (indoor use) from Deltalight, named BOXY R SOFT 93045 DIM8, available in the colour(s): black-black, black-flemish bronze, black-flemish gold, white-black, white-white. This luminaire is equipped with LED array 10,2W / CRI>90 (R9: 50) / 3000K-1800K / 1038lm with build-in dimmable driver to operate on a voltage of 220-240V / 0|50-60Hz. Dimming protocol: mains (phase cut-off). Light distributor: reflector 45°.

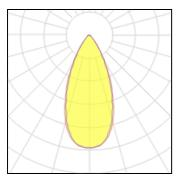
#### Light output 1

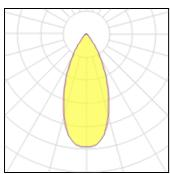


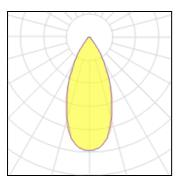


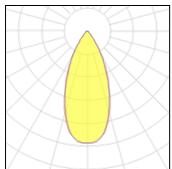


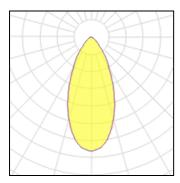
<b>1 x LED</b> Nominal lamp power Lamp flux Luminous efficacy CCT CRI	10.2 W 1038 lm 102 lm/W 1800 K 90	LOR Total flux Total power	73% 755 lm 10.2 W
<b>1 x LED</b> Nominal lamp power Lamp flux Luminous efficacy CCT CRI	10.2 W 1038 lm 102 lm/W 1800 K 90	LOR Total flux Total power	73% 755 lm 10.2 W
<b>1 x LED</b> Nominal lamp power Lamp flux Luminous efficacy CCT CRI	10.2 W 1038 lm 102 lm/W 1800 K 90	LOR Total flux Total power	73% 755 lm 10.2 W



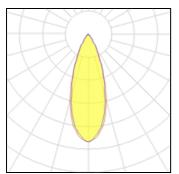


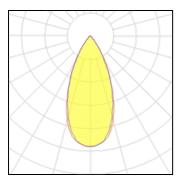






<b>1 x LED</b> Nominal lamp power Lamp flux Luminous efficacy CCT CRI	10.2 W 1038 lm 102 lm/W 1800 K 90	LOR Total flux Total power	73% 755 lm 10.2 W
<b>1 x LED</b> Nominal lamp power Lamp flux Luminous efficacy CCT CRI	10.2 W 1038 lm 102 lm/W 1800 K 90	LOR Total flux Total power	73% 755 lm 10.2 W
<b>1 x LED</b> Nominal lamp power Lamp flux Luminous efficacy CCT CRI	10.2 W 1038 lm 102 lm/W 1800 K 90	LOR Total flux Total power	73% 755 lm 10.2 W
<b>1 x LED</b> Nominal lamp power Lamp flux Luminous efficacy CCT CRI	10.2 W 1038 lm 102 lm/W 1800 K 90	LOR Total flux Total power	73% 755 lm 10.2 W
<b>1 x LED</b> Nominal lamp power Lamp flux Luminous efficacy CCT CRI	10.2 W 1038 lm 102 lm/W 1800 K 90	LOR Total flux Total power	73% 755 lm 10.2 W





## 1 x LED

Nominal lamp power	10.2 W	LOR	73%
Lamp flux	1038 lm	Total flux	755 lm
Luminous efficacy	102 lm/W	Total power	10.2 W
CCT	1800 K		
CRI	90		

1 x LED

I X LED			
Nominal lamp power	10.2 W	LOR	73%
Lamp flux	1038 lm	Total flux	755 lm
Luminous efficacy	102 lm/W	Total power	10.2 W
CCT	1800 K		
CRI	90		

#### Mounting mode

Ceiling mounted

#### Shape and measurements

Height: 3.94 in Diameter: 3.54 in Weight: 0.6 kg

## Electric

System power: 10.2 W Appliance Class: I

### Protection

IP: 20 Designation labels: CE