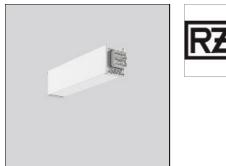

Product data sheet

LINEDO AUSGLEICHSMODUL 950300.002.500.900

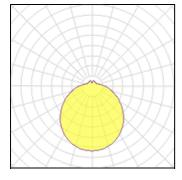
RZB





Series: LINEDO System profile made of aluminium extrusion profile, powder-coated. Cover made of plastic, colour and surface like system profile. Simple, tool-free installation of system profiles using separate accessories for cable, chain or ceiling suspension. Tool-free connection and mechanical connectors to secure. Phase can be set via patended bridge without opening the luminaire. Please order supply module, connection and mounting accessories separately. Colour: traffic white, matt (RAL 9016) Length: 330 mm Width: 58 mm Height: 76 mm Weight: 593 g Type of Installation: Ceiling mounting, Suspension cable/chain

Light output 1 (integrated)



Lamp type	LED	CCT	4000 K
Nominal lamp power	0.01 W	CRI	80
Total flux	1 lm	LOR	100%
Luminous efficacy	100 lm/W	Total power	0.01 W

Electric	
System power: 0.01 W	
Protection	
IP: 54	
IK: 03	

Adjustability

Fixed

Design

Color of housing: White