

Product data sheet

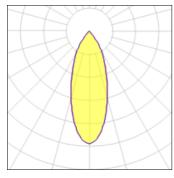
YAMA LED 531008





• Outdoor cylindrical luminaire for installation on ceiling. • Configuration: extruded aluminium structure with die-cast aluminium fixing base and frame EN AB-47100 alloy (low copper content). • Double layer coating for high resistance to corrosion: The aluminium components are painted with a double coat using powders which are complaint with QUALICOAT standards: a first layer of epoxy powder (with excellent chemical and mechanical resistance) and a second finishing layer of polyester powder (resistant to UV rays and atmospheric agents). The entire painting process of the aluminium fitting starts from components which have been sand-blasted in advance to make the surface more porous and increase the adherence of the paint. Ares effects alkaline and acid washing to clean the surfaces completely, then rinses with demineralised water to remove any residue particles, subsequently a chemical conversion treatment is done to protect against rusting. • Tempered transparent glass mechanically glued to the frame and moulded silicone gasket

Light output 1 (integrated)



Lamp type	
Nominal lamp power	
Total flux	
Luminous efficacy	

LED	
15 W	
1321 lm	
88 lm/W	

CCT

CRI

LOR

Total

	4000 K
	80
	100%
power	15 W

Mounting mode

Ceiling mounted

Shape and measurements

Height: 11.81 in Diameter: 4.33 in

Adjustability

Fixed

Electric

System power: 15 W Appliance Class: I

Protection

IP: 65 IK: 05