Product data sheet

SMART LOTIS 160 IP55 LED GE 2700K SPOT WHITE STRUC 13014009

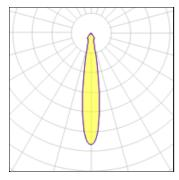
MODULAR

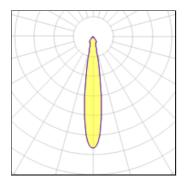


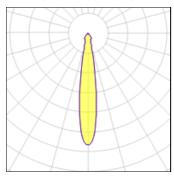


Timeless Light Smart lotis is the best known fixture within the Smart family. The deeply recessed cone which holds the light source inspired the designers to create a very versatile spot to be combined with multiple accessories. This family's styling is based on our most popular designs. Concretely this means that the luminaires consist of a module (LED or halogen) which can be combined with one of three trims to suit your needs. The new spotlights can be combined with Smart mask, Smart surface box or Smart surface tubed to form the perfect solution for any interior. Choose a white, black or gold finishing. Also available in different sizes, fix and adjustable, IP version, ...

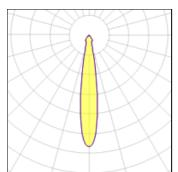
Light output 1

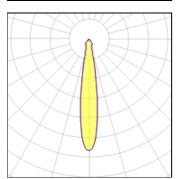


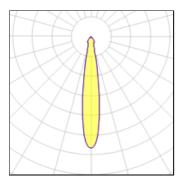




1 x LED			
Nominal lamp power	36.3 W	LOR	90%
Lamp flux	3949 lm	Total flux	3572 lm
Luminous efficacy	98 lm/W	Total power	36.3 W
CCT	2700 K		
CRI	90		
1 x LED			
Nominal lamp power	49.7 W	LOR	90%
Lamp flux	5107 lm	Total flux	4620 lm
Luminous efficacy	93 lm/W	Total power	49.7 W
CCT	2700 K		
CRI	90		
1 x LED			
Nominal lamp power	16 W	LOR	90%
Lamp flux	2020 lm	Total flux	1827 lm
Luminous efficacy	114 lm/W	Total power	16 W
CCT	2700 K		
CRI	90		







1 x LED 23.5 W LOR 90% Nominal lamp power Lamp flux 2751 lm Total flux 2489 lm Luminous efficacy 106 lm/W Total power 23.5 W CCT 2700 K CRI 90 1 x LED Nominal lamp power 30.8 W LOR 90% Lamp flux 3415 lm Total flux 3089 lm Luminous efficacy 100 lm/W Total power 30.8 W CCT 2700 K CRI 90 1 x LED Nominal lamp power 42 W LOR 90% 4436 lm Total flux 4013 lm Lamp flux 42 W Luminous efficacy 96 lm/W Total power CCT 2700 K CRI 90

Mounting mode

Ceiling recessed

Shape and measurements

Length: 6.30 in Width: 6.30 in Height: 4.76 in Weight: 0.98 kg

Adjustability

Fixed

Electric

System power: 16-49.7 W Appliance Class: II

Protection

IP: 55