# Product data sheet

WINK 115 LED GE 2700K SPOT BLACK STRUC 13070032

MODULAR

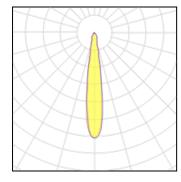






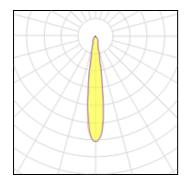
The new Modular recessed spot Not only Wink's technical ingenuity may best be called remarkable, but also its sense of humor. As its name recalls, Wink is a recessed spotlight that likes to wink at you. The straightforward approach, in combination with refined lines and detailed workmanship, results in a fixture that is half hidden in the ceiling and half peeking out. It has all the features to become a new Modular icon. Wink is perfect for any residential or hospitality project, thanks to its symmetric or asymmetric lighting experience. Its identical design allows you to combine both versions, in order to create different lighting effects in the same room.

#### Light output 1



1 x LED	
Nominal lamp power	11 V
Lamp flux	1053 ln
Luminous efficacy 5	59 lm/V
CCT	2700 H
CRI	90

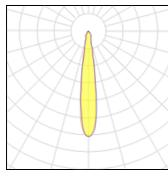
LOR	80%
Total flux	838 lm
Total power	14.2 W



IXL	LD	
Nom	inal lamp power	23.4 W
Lamp	flux	1922 lm
Lumi	nous efficacy	57 lm/W
CCT		2700 K
CRI		90

1 v I ED

LOR	80%
Total flux	1529 lm
Total power	26.7 W



1 x LED			
Nominal lamp power	16.2 W	LOR	80%
Lamp flux	1445 lm	Total flux	1149 lm
Luminous efficacy	59 lm/W	Total power	19.5 W
CCT	2700 K		
CRI	90		

#### Mounting mode

Ceiling recessed

## Shape and measurements

Length: 4.53 in Width: 4.53 in Height: 3.94 in Weight: 0.87 kg

## Adjustability

Fixed

#### Electric

System power: 14.2-26.7 W

Appliance Class: III

## Protection

IP: 54