
Product data sheet

MULTIDIR EVO SMALL DOUBLE RECESSED TRIM AU13-P8V9F10U14

LEDSC4



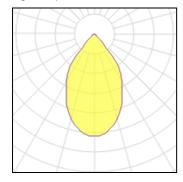


1....



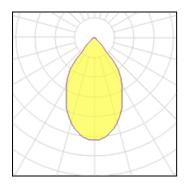
LedsC4 Multidir Evo Small Double Recessed Trim AU13-P8V9F10U14V1 Downlight for indoor use. Adjustable light source. Structure material: Aluminium. Structure finish: White. Diffuser material: Polycarbonate. Diffuser finish: Transparent. Warranty: 5 Years. Product net weight (Kg): 1.66 Product length (mm): 220 Product width or diameter (mm): 120 Product height (mm): 88 Ø of the hole for recessing (mm): 210x110 Permitted ceiling thickness: 0-20 Class 2. IP: IP54. LED. No. of lampholders or LEDs: 1. LED brand: CREE. Driver brand: VOSSLOH-SCHWABE. Maximum power of light source: 17.3W. Colour temperature: 2700K. Colour rendering index: 92. MacAdam Steps: 2. Hours of life: 50.000h L80B20. UGR: 22.3. Photobiological risk: RG1. % de Flickering: <5%. Real flux (lm): 2082. Real lm/W: 105. Voltage / frequency range: 100-240/50-60Hz. Voltage: 33.7. Equipment included: Yes. Total power: 19.8. Power factor: NULL. Dimmable equipment included: ON-OFF.

Light output 1



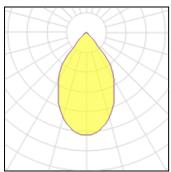
| I X LED | |
|--------------------|----------|
| Nominal lamp power | 9.1 W |
| Lamp flux | 1041 lm |
| Luminous efficacy | 114 lm/W |
| CCT | 2700 K |
| CRI | 90 |

| 100% |
|---------|
| 1041 lm |
| 9.1 W |
| |

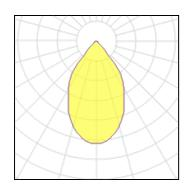


| 1 x LED | | | |
|--------------------|----------|-------------|---------|
| Nominal lamp power | 9.1 W | LOR | 100% |
| Lamp flux | 1041 lm | Total flux | 1041 lm |
| Luminous efficacy | 114 lm/W | Total power | 9.1 W |
| CCT | 2700 K | | |
| CRI | 90 | | |
| | | | |

Light output 2



| 1 x LED | | | |
|--------------------|----------|-------------|--------|
| Nominal lamp power | 9.1 W | LOR | 100% |
| Lamp flux | 964 lm | Total flux | 964 lm |
| Luminous efficacy | 106 lm/W | Total power | 9.1 W |
| CCT | 2700 K | | |
| CRI | 90 | | |
| | | | |



1 x LED

| Nominal lamp power | 9.1 W |
|--------------------|----------|
| Lamp flux | 964 lm |
| Luminous efficacy | 106 lm/W |
| CCT | 2700 K |
| CRI | 90 |

LOR 100% Total flux 964 lm Total power 9.1 W

Mounting mode

Ceiling recessed

Shape and measurements

Length: 8.66 in Width: 4.72 in Height: 0.12 in

Adjustability

Fixed

Electric

System power: 18.2 W Appliance Class: II

Protection

IP: 54