Product data sheet

JACOB 1926.7

PSM LIGHTING

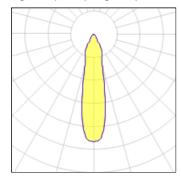






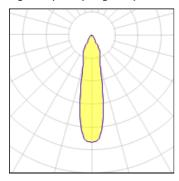
pendant - with 7x Jacob on base Rondobox - with LED driver

Light output 1 (integrated)



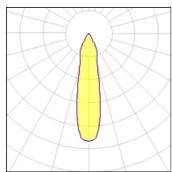
Lamp type	LED	CCT	2700 K
Nominal lamp power	9.5 W	CRI	92
Total flux	700 lm	LOR	100%
Luminous efficacy	74 lm/W	Total power	9.5 W

Light output 2 (integrated)



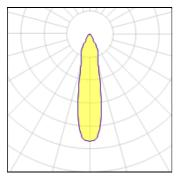
Lamp type	LED	CCT	2700 K
Nominal lamp power	9.5 W	CRI	92
Total flux	700 lm	LOR	100%
Luminous efficacy	74 lm/W	Total power	9.5 W

Light output 3 (integrated)



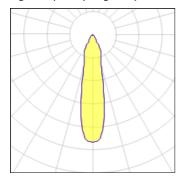
Lamp type	LED	CCT	2700 K
Nominal lamp power	9.5 W	CRI	92
Total flux	700 lm	LOR	100%
Luminous efficacy	74 lm/W	Total power	9.5 W

Light output 4 (integrated)



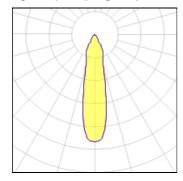
Lamp type	LED	CCT	2700 K
Nominal lamp power	9.5 W	CRI	92
Total flux	700 lm	LOR	100%
Luminous efficacy	74 lm/W	Total power	9.5 W

Light output 5 (integrated)



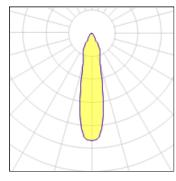
Lamp type	LED	CCT	2700 K
Nominal lamp power	9.5 W	CRI	92
Total flux	700 lm	LOR	100%
Luminous efficacy	74 lm/W	Total power	9.5 W

Light output 6 (integrated)



Lamp type	LED	CCT	2700 K
Nominal lamp power	9.5 W	CRI	92
Total flux	700 lm	LOR	100%
Luminous efficacy	74 lm/W	Total power	9.5 W

Light output 7 (integrated)



Lamp type	LED	CCT	2700 K
Nominal lamp power	9.5 W	CRI	92
Total flux	700 lm	LOR	100%
Luminous efficacy	74 lm/W	Total power	9.5 W

Mounting mode

Ceiling mounted, Pendant

Shape and measurements

Height: 71.97 in Diameter: 15.75 in

Adjustability

Fixed

Electric

System power: 66.5 W Appliance Class: I

Information regarding emergency functions

Supplementary emergency lighting

Emergency sign: N/A

Protection

IP: 20